The Memory Hierarchy



Today

- Storage technologies and trends
- Locality of reference
- Caching in the memory hierarchy
- Next time
- Cache memory

Chris Riesbeck, Spring 2010 Original: Fabian Bustamante

Random-Access Memory (RAM)

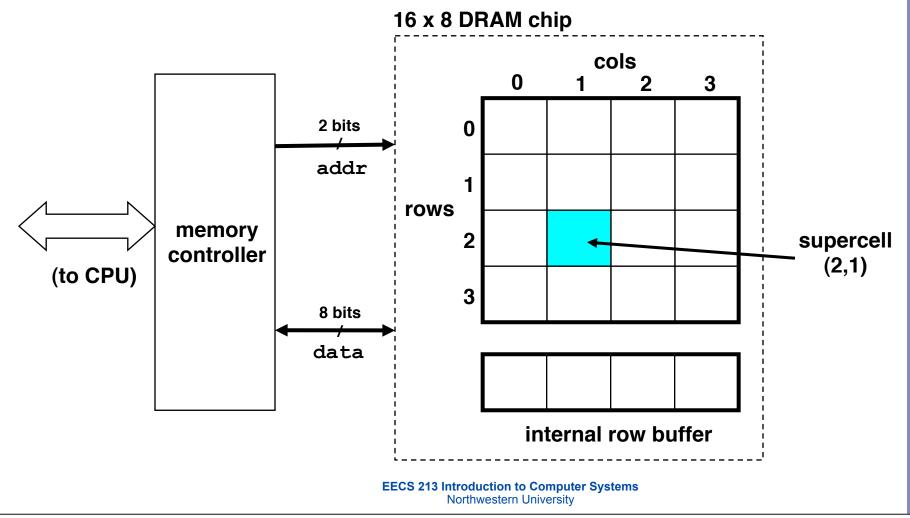
- Key features
 - RAM is packaged as a chip.
 - Basic storage unit is a cell (one bit per cell).
 - Multiple RAM chips form a memory.
- Static RAM (SRAM)
 - Each cell stores bit with a six-transistor circuit.
 - Retains value indefinitely, as long as it is kept powered.
 - Relatively insensitive to disturbances such as electrical noise.
 - Faster and more expensive than DRAM.
- Dynamic RAM (DRAM)
 - Each cell stores bit with a capacitor and transistor.
 - Value must be refreshed every 10-100 ms.
 - Sensitive to disturbances.
 - Slower and cheaper than SRAM.

	Tran. Per bit	Access time	Persist?	Sensitive?	Cost	Applications
SRAM	6	1X	Yes	No	100X	Cache mem.
DRAM	1	10X	No	Yes	1X	Main mem., frame buffers

Conventional DRAM organization

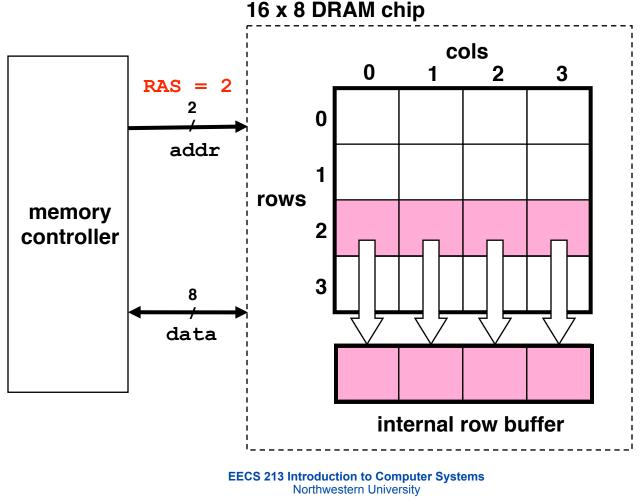
• d x w DRAM:

- dw total bits organized as d supercells of size w bits



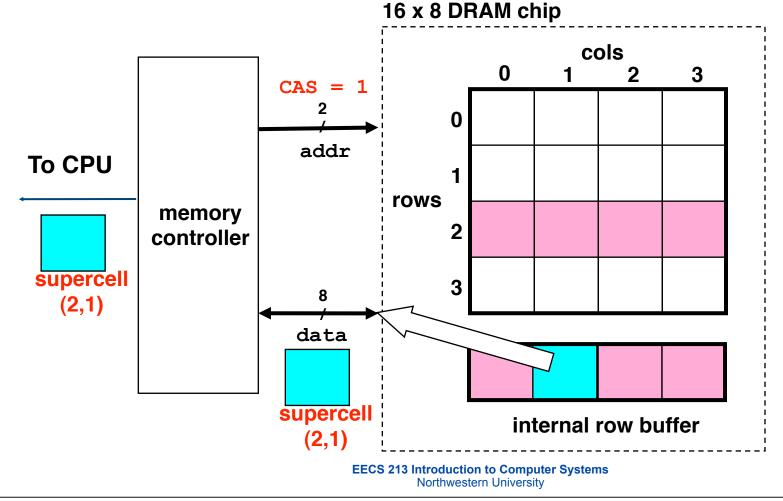
Reading DRAM supercell (2,1)

- Step 1(a): Row access strobe (RAS) selects row 2.
- Step 1(b): Row 2 copied from DRAM array to row buffer.

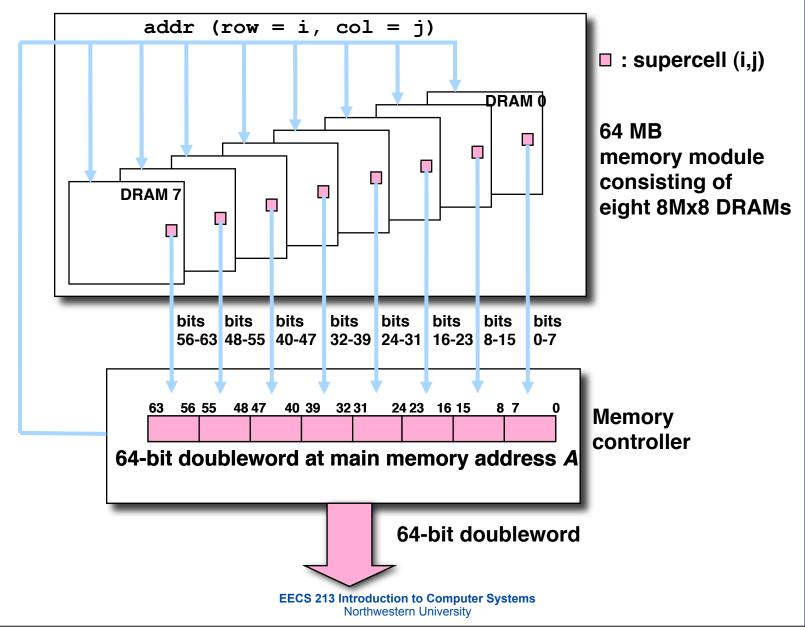


Reading DRAM supercell (2,1)

- Step 2(a): Column access strobe (CAS) selects col 1.
- Step 2(b): Supercell (2,1) copied from buffer to data lines, and eventually back to the CPU.



Memory modules



Saturday, October 29, 2011

Enhanced DRAMs

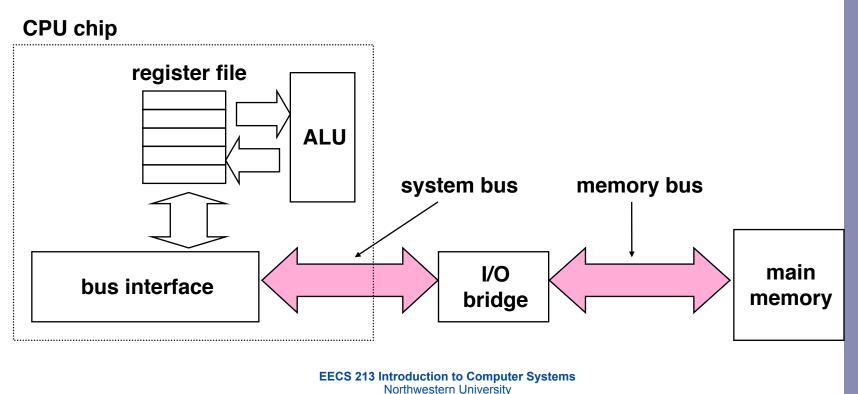
- All enhanced DRAMs are built around the conventional DRAM core.
 - Fast page mode DRAM (FPM DRAM)
 - Access contents of row with [RAS, CAS, CAS, CAS, CAS] instead of [(RAS,CAS), (RAS,CAS), (RAS,CAS), (RAS,CAS), (RAS,CAS)].
 - Extended data out DRAM (EDO DRAM)
 - Enhanced FPM DRAM with more closely spaced CAS signals.
 - Synchronous DRAM (SDRAM)
 - Driven with rising clock edge instead of asynchronous control signals.
 - Double data-rate synchronous DRAM (DDR SDRAM)
 - Enhancement of SDRAM that uses both clock edges as control signals.
 - Video RAM (VRAM)
 - Like FPM DRAM, but output is produced by shifting row buffer
 - Dual ported (allows concurrent reads and writes)

Nonvolatile memories

- DRAM and SRAM are volatile memories
 - Lose information if powered off.
- Nonvolatile memories retain value even if powered off.
 - Generic name is read-only memory (ROM).
 - Misleading because some ROMs can be read and modified.
- Types of ROMs
 - Programmable ROM (PROM)
 - Eraseable programmable ROM (EPROM)
 - Electrically eraseable PROM (EEPROM)
 - Flash memory
- Firmware
 - Program stored in a ROM
 - Boot time code, BIOS (basic input/ouput system)
 - graphics cards, disk controllers.

Typical bus structure

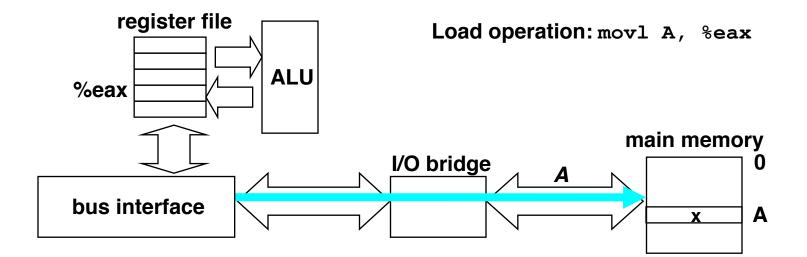
- A bus is a collection of parallel wires that carry address, data, and control signals.
- Buses are typically shared by multiple devices.



Saturday, October 29, 2011

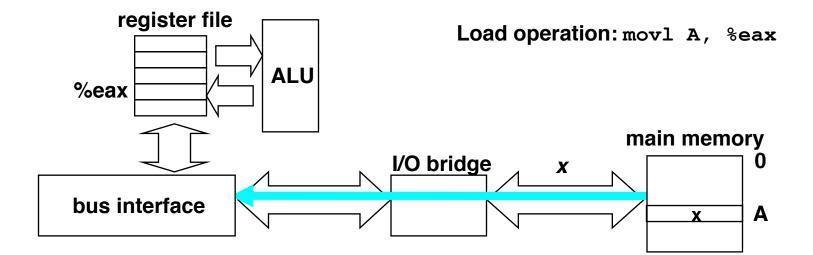
Memory read transaction (1)

CPU places address A on the memory bus.



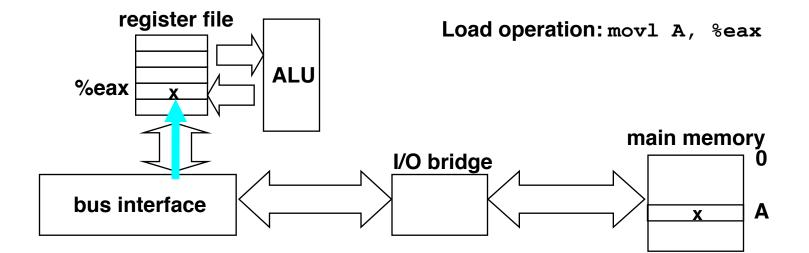
Memory read transaction (2)

 Main memory reads A from the memory bus, retreives word x, and places it on the bus.



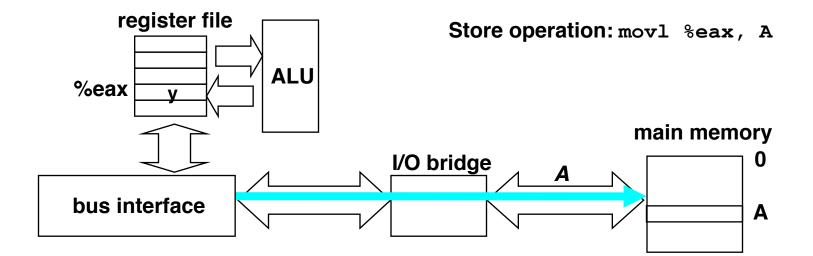
Memory read transaction (3)

 CPU read word x from the bus and copies it into register %eax.



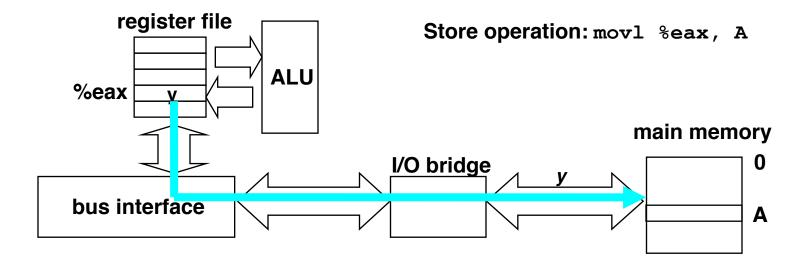
Memory write transaction (1)

 CPU places address A on bus. Main memory reads it and waits for the corresponding data word to arrive.



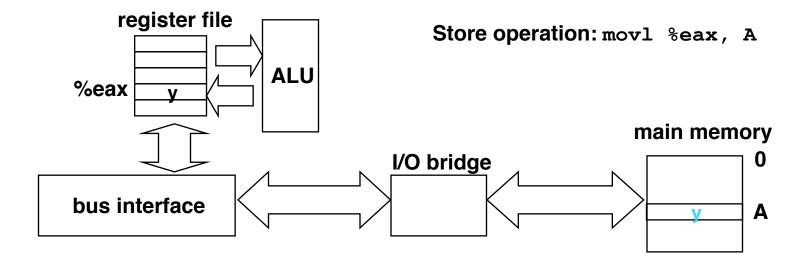
Memory write transaction (2)

• CPU places data word y on the bus.



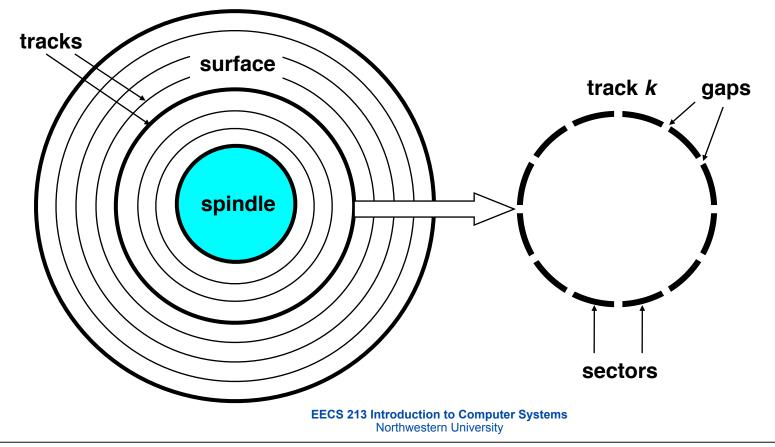
Memory write transaction (3)

 Main memory read data word y from the bus and stores it at address A.



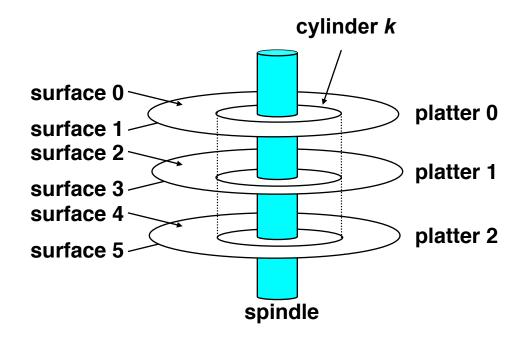
Disk geometry

- Disks consist of platters, each with two surfaces.
- Each surface consists of concentric rings called tracks.
- Each track consists of sectors separated by gaps.



Disk geometry (Muliple-platter view)

Aligned tracks form a cylinder.



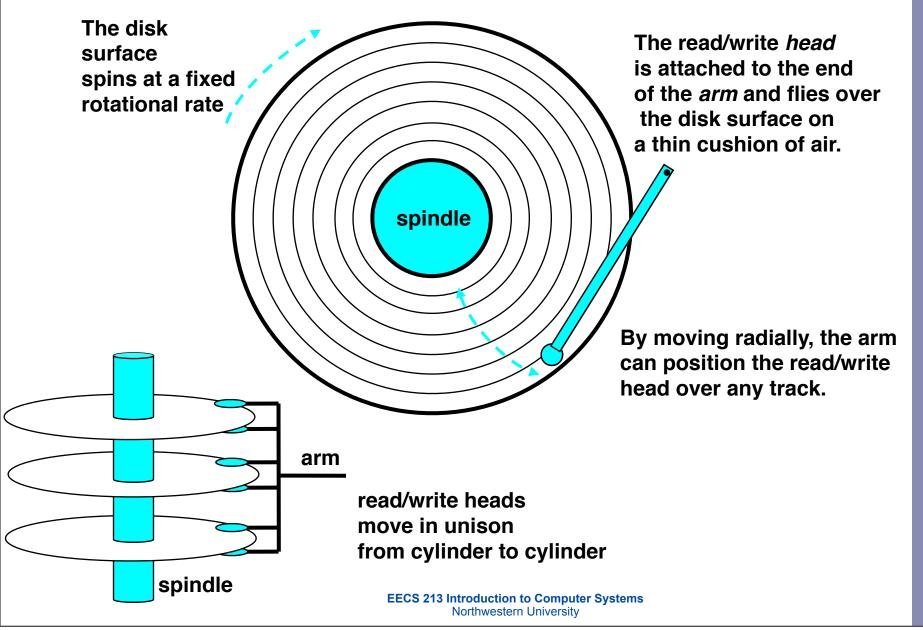
Disk capacity

- Capacity: maximum number of bits that can be stored.
 - Vendors express capacity in units of gigabytes (GB), where 1 GB = 10^9.
- Capacity is determined by these technology factors:
 - Recording density (bits/in): number of bits that can be squeezed into a 1 inch segment of a track.
 - Track density (tracks/in): number of tracks that can be squeezed into a 1 inch radial segment.
 - Areal density (bits/in2): product of recording and track density.
- Modern disks partition tracks into disjoint subsets called recording zones
 - Each track in a zone has the same number of sectors, determined by the circumference of innermost track.
 - Each zone has a different number of sectors/ track

Computing disk capacity

- Capacity = (# bytes/sector) x (avg. # sectors/track) x (# tracks/surface) x (# surfaces/platter) x (# platters/disk)
- Example:
 - 512 bytes/sector
 - 300 sectors/track (on average)
 - 20,000 tracks/surface
 - 2 surfaces/platter
 - 5 platters/disk
- Capacity = 512 x 300 x 20000 x 2 x 5 = 30,720,000,000 = 30.72 GB

Disk operation (Single-platter view)



Saturday, October 29, 2011

Disk access time

- Average time to access some target sector approximated by :
 - $T_{access} = T_{avg}$ seek + T_{avg} rotation + T_{avg} transfer
- Seek time (T_{avg} seek)
 - Time to position heads over cylinder containing target sector.
 - Typical T_{avg} seek = 9 ms
- Rotational latency (T_{avg} rotation)
 - Time waiting for first bit of target sector to pass under r/w head.
 - = 1/2 x (60 sec / RPMs) x 1000 ms / sec
- Transfer time (T_{avg} transfer)
 - Time to read the bits in the target sector.
 - = (60 sec / RPMs) x sectors / track x 1000 ms / sec

Disk access time example

- Given:
 - Rotational rate = 7,200 RPM
 - T_{avg} seek = 9 ms.
 - Avg # sectors/track = 400.
- Derived:
 - Tavg rotation = $1/2 \times (60 \text{ secs}/7200 \text{ RPM}) \times 1000 \text{ ms/sec} = 4 \text{ ms}.$
 - Tavg transfer = 60/7200 RPM x 1/400 secs/track x 1000 ms/sec = 0.02 ms
 - Taccess = 9 ms + 4 ms + 0.02 ms
- Important points:
 - Access time dominated by seek time and rotational latency.
 - First bit in a sector is the most expensive, the rest are free.
 - SRAM access time is about 4 ns/doubleword, DRAM about 60 ns
 - Disk is about 40,000 times slower than SRAM,
 - 2,500 times slower then DRAM.

Checkpoint

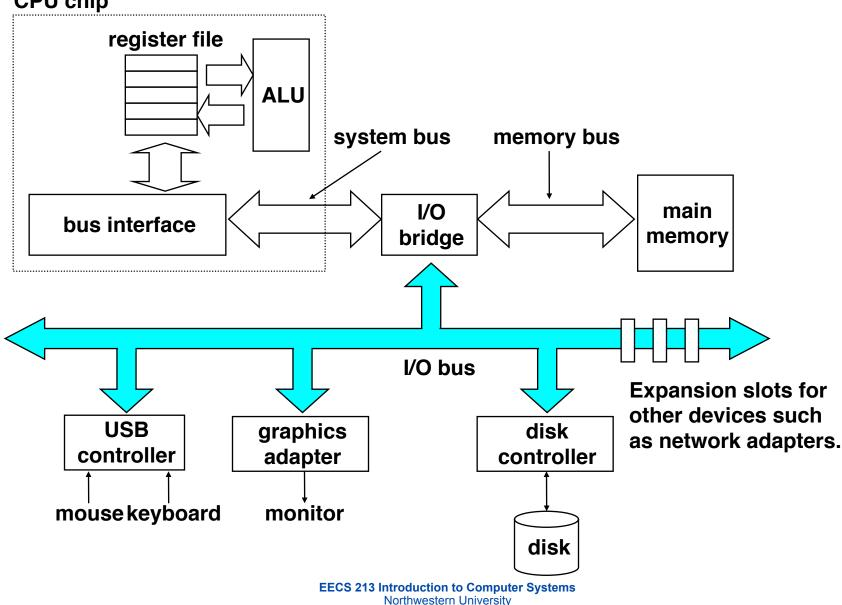


Logical disk blocks

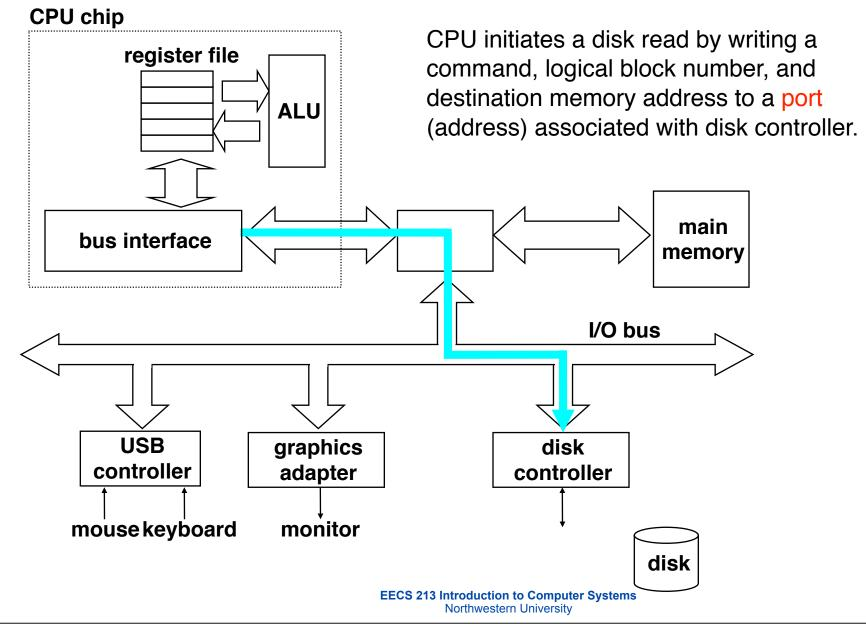
- Modern disks present a simpler abstract view of the complex sector geometry:
 - The set of available sectors is modeled as a sequence of b-sized logical blocks (0, 1, 2, ...)
- Mapping between logical blocks and actual (physical) sectors
 - Maintained by hardware/firmware device called disk controller.
 - Converts requests for logical blocks into (surface,track,sector) triples.
- Allows controller to set aside spare cylinders for each zone.
 - Accounts for the difference in "formatted capacity" and "maximum capacity".

I/O Bus





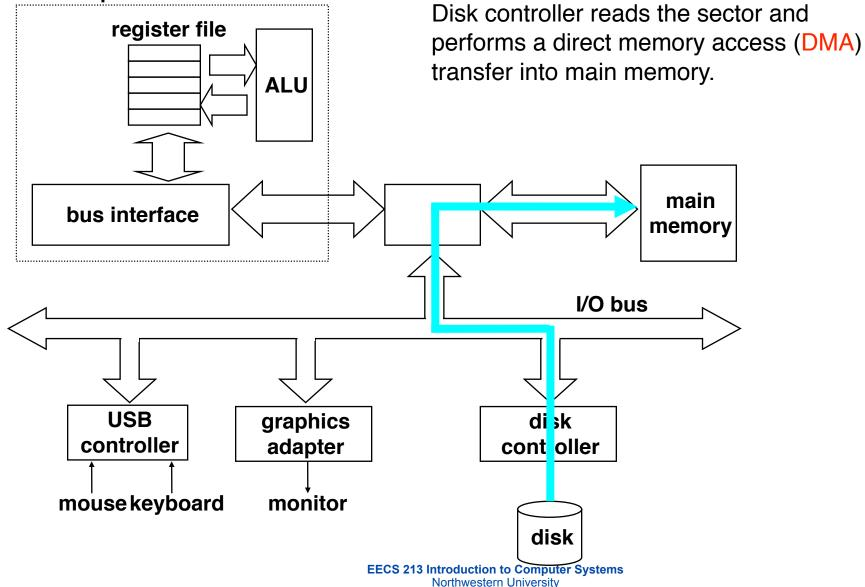
Reading a disk sector (1)



Saturday, October 29, 2011

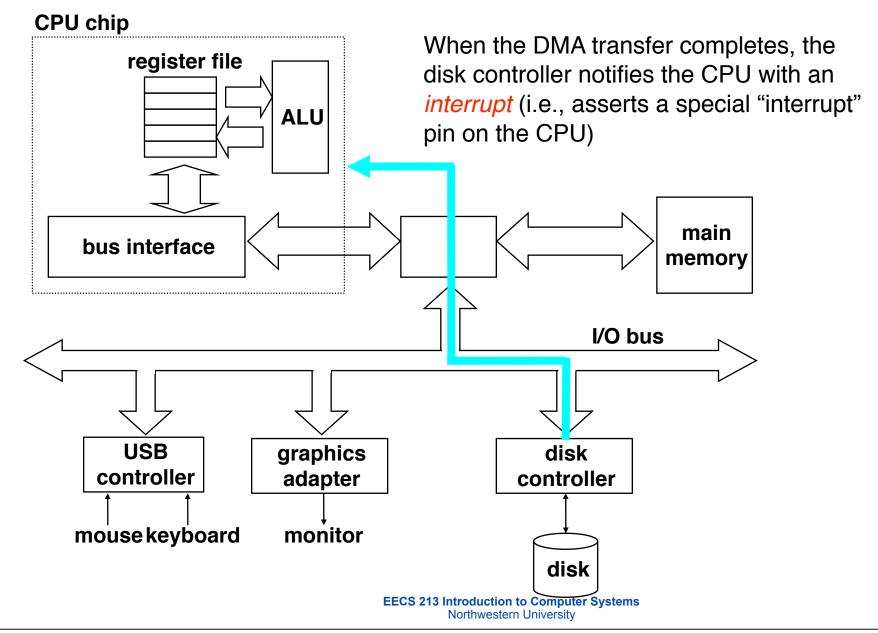
Reading a disk sector (2)





Saturday, October 29, 2011

Reading a disk sector (3)



Solid State Disk

	Read	Writes
Sequential Throughput	250 MB/sec	170 MB/sec
Random Throughput	140 MB/sec	14 MB/sec
Random Access Time	30 µs	300 µs

- Read/write in pages
- To write, an entire block of pages must be erased, i.e., data must be saved first
- Writing much slower because erasing expensive (approx. 1ms)
- A block wears out after about 100,000 writes

Storage trends

	metric	1980	1985	1990	1995	2000	2000:1980
SRAM	\$/MB	19,200	2,900	320	256	100	190
	access (ns)	300	150	35	15	2	100
	metric	1980	1985	1990	1995	2000	2000:1980
DRAM	\$/MB access (ns)	8,000 375	880 200	100 100	30 70	1 60	8,000 6
	typical size(MB)	0.064	0.256	4	16	64	1,000
	· · ·		4005				
	metric	1980	1985	1990	1995	2000	2000:1980
Disk	\$/MB	500	100	8	0.30	0.05	10,000
	access (ms) typical size(MB)	87 1	75 10	28 160	10 1,000	8 9,000	11 9,000

(Culled from back issues of Byte and PC Magazine)

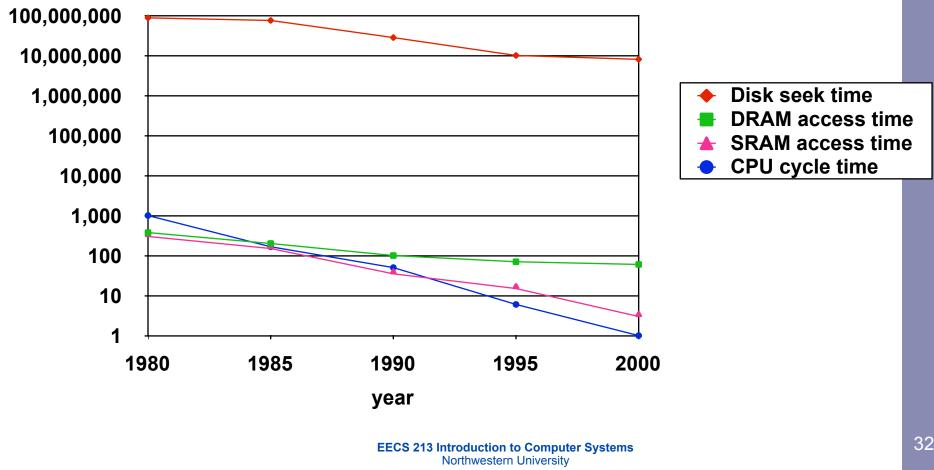
EECS 213 Introduction to Computer Systems Northwestern University

CPU clock rates

	1980	1985	1990	1995	2000	2000:1980
processor	8080	286	386	Pent	P-III	
clock rate(MHz)	1	6	20	150	750	750
cycle time(ns)	1,000	166	50	6	1.6	750

The CPU-Memory gap

 The increasing gap between DRAM, disk, and CPU speeds.



Locality

- Principle of Locality:
 - Programs tend to reuse data and instructions near those they have used recently, or that were recently referenced themselves.
 - Temporal locality: Recently referenced items are likely to be referenced in the near future.
 - Spatial locality: Items with nearby addresses tend to be referenced close together in time.

sum = 0;

return sum;

for (i = 0; i < n; i++)

sum += a[i];

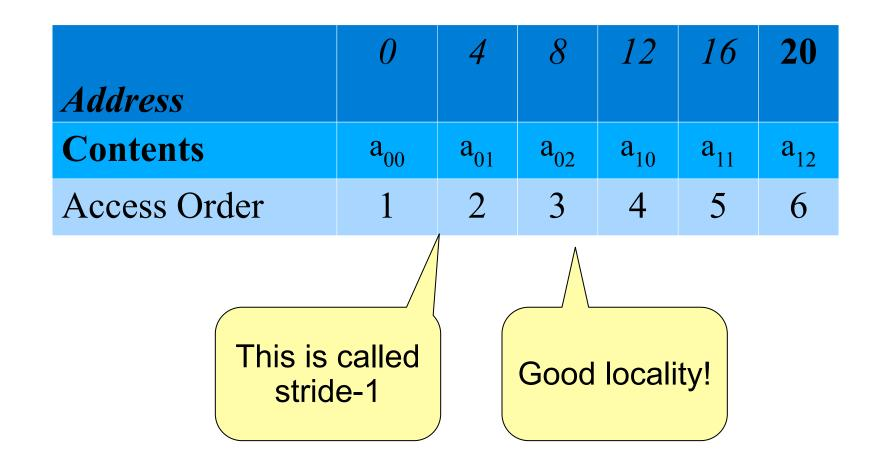
Locality Example:

- Data
 - Reference array elements in succession (stride-1 reference pattern): Spatial locality
 - Reference sum each iteration: Temporal locality
- Instructions
 - Reference instructions in sequence: Spatial locality
 - Cycle through loop repeatedly: Temporal locality

Locality example

- Claim: Being able to look at code and get a qualitative sense of its locality is a key skill for a professional programmer.
- Question: Does this function have good locality?

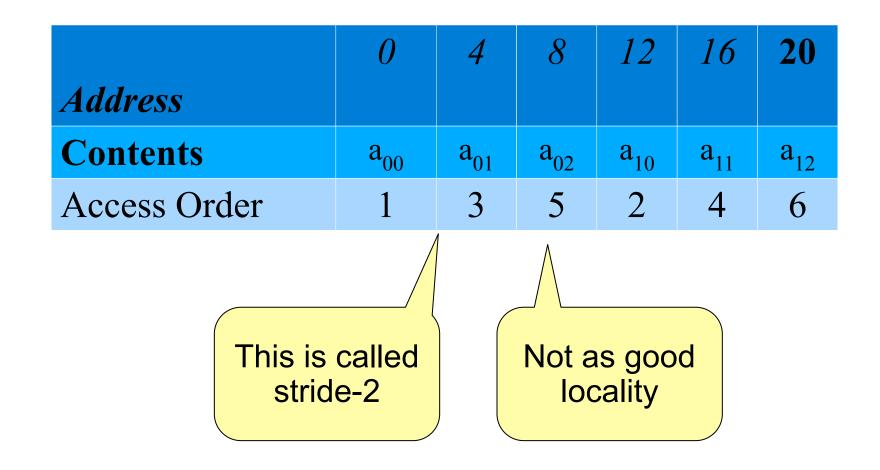
```
int sumarrayrows(int a[M][N])
{
    int i, j, sum = 0;
    for (i = 0; i < M; i++)
        for (j = 0; j < N; j++)
            sum += a[i][j];
    return sum
}</pre>
```



Locality example

Question: Does this function have good locality?

```
int sumarraycols(int a[M][N])
{
    int i, j, sum = 0;
    for (j = 0; j < N; j++)
        for (i = 0; i < M; i++)
            sum += a[i][j];
        return sum
}</pre>
```



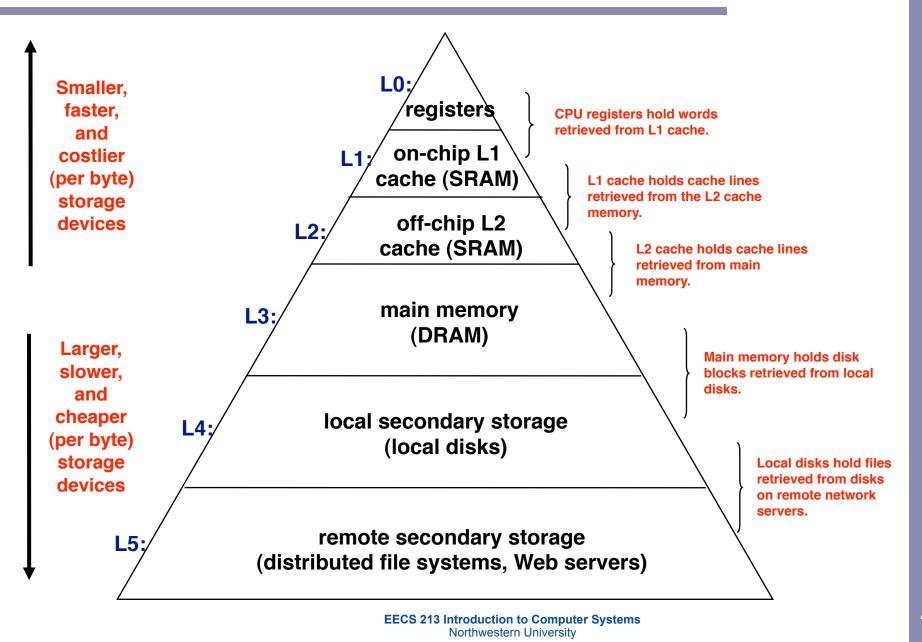
Checkpoint



Memory hierarchies

- Some fundamental and enduring properties of hardware and software:
 - Fast storage technologies cost more per byte and have less capacity.
 - The gap between CPU and main memory speed is widening.
 - Well-written programs tend to exhibit good locality.
- These fundamental properties complement each other beautifully.
- They suggest an approach for organizing memory and storage systems known as a memory hierarchy.

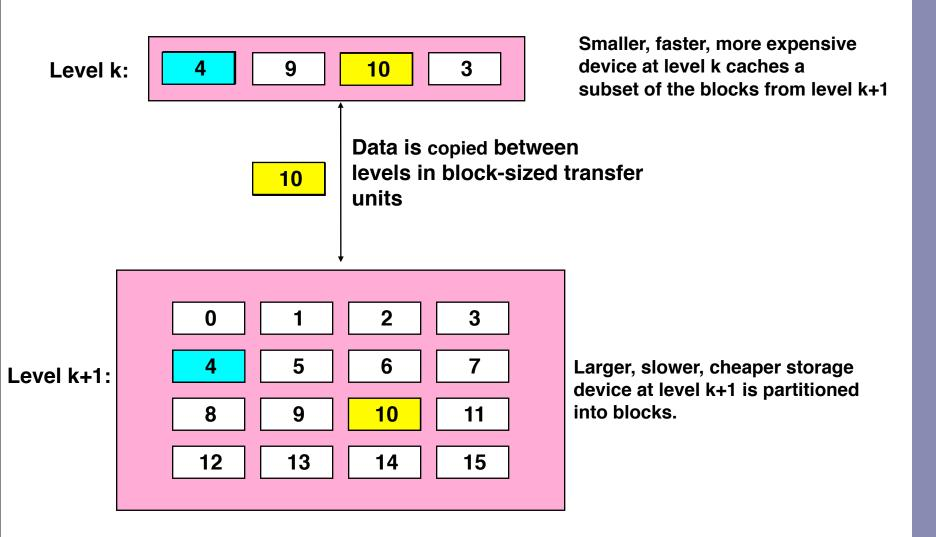
An example memory hierarchy



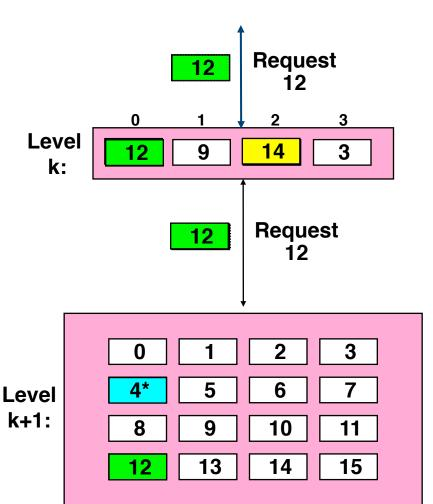
Caches

- Cache: A smaller, faster storage device that acts as a staging area for a subset of the data in a larger, slower device.
- Fundamental idea of a memory hierarchy:
 - For each k, the faster, smaller device at level k serves as a cache for the larger, slower device at level k+1.
- Why do memory hierarchies work?
 - Programs tend to access the data at level k more often than they access the data at level k+1.
 - Thus, the storage at level k+1 can be slower, and thus larger and cheaper per bit.
 - Net effect: A large pool of memory that costs as much as the cheap storage near the bottom, but that serves data to programs at the rate of the fast storage near the top.

Caching in a memory hierarchy



General caching concepts



- Program needs object d, which is stored in some block b.
- Cache hit
 - Program finds b in the cache at level k. E.g., block 14.
- Cache miss
 - b is not at level k, so level k cache must fetch it from level k+1. E.g., block 12.
 - If level k cache is full, then some current block must be replaced (evicted). Which one is the "victim"?
 - Placement policy: where can the new block go? E.g., b mod 4
 - Replacement policy: which block should be evicted? E.g., LRU

General caching concepts

- Types of cache misses:
 - Cold (compulsary) miss
 - Cold misses occur because the cache is empty.
 - Conflict miss
 - Most caches limit blocks at level k+1 to a small subset (sometimes a singleton) of the block positions at level k.
 - E.g. Block i at level k+1 must be placed in block (i mod 4) at level k+1.
 - Conflict misses occur when the level k cache is large enough, but multiple data objects all map to the same level k block.
 - E.g. Referencing blocks 0, 8, 0, 8, 0, 8, ... would miss every time.
 - Capacity miss
 - Occurs when the set of active cache blocks (working set) is larger than the cache.

Examples of caching in the hierarchy

Cache Bu	Cache Translation Lookaside Buffer (virtual memory, ch 10)		Latency (cycles)	Managed By
Registers			0	Compiler
TLB	Address translations	On-Chip TLB	0	Hardware
L1 cache	32-byte block	On-Chip L1	1	Hardware
L2 cache	32-byte block	Off-Chip L2	10	Hardware
Virtual Memory	4-KB page	Main memory	100	Hardware +OS
Buffer cache	Parts of files	Main memory	100	OS
Network buffer cache	Parts of files	Local disk	10,000,000	AFS/NFS client
Browser cache Web pages		Local disk	10,000,000	Web browser
Web cache	Web pages	Remote server disks	1,000,000,000	Web proxy server